Arsenic(III) Immobilization on Rice Husk

Malay Chaudhuri^{1,*}, Mohammed Ali Mohammed²

 ¹Department of Civil Engineering, Universiti Teknologi PETRONAS, Bandar Seri Iskandar, 31740 Tronoh, Perak Darul Ridzuan, Malaysia
² Department of Civil Engineering, Universiti Teknologi PETRONAS, Bandar Seri Iskandar, 31740 Tronoh, Perak Darul Ridzuan, Malaysia

*Corresponding email: m_chaudhuri@petronas.com.my

Abstract

A number of large aquifers in various parts of the world have been identified with contamination by arsenic. Long-term exposure to arsenic in drinking water causes cancer of the skin, lungs, urinary bladder and kidney, as well as skin pigmentation and hyperkeratosis. Arsenic occurs in groundwater in two valence states, as trivalent arsenite [As(III)] and pentavalent arsenate [As(V)]. As(III) is more toxic and more difficult to remove from water by adsorption on activated alumina. In this study, immobilization (adsorption) of As(III) by quaternized rice husk was examined. Batch adsorption test showed that extent of adsorption was dependent on pH, As (III) concentration, contact time and rice husk dose. Maximum adsorption occurred at pH 7-8, and equilibrium adsorption was attained in 2 h. Equilibrium adsorption data were described by the Langmuir and Freundlich isotherm models. According to the Langmuir isotherm, adsorption capacity of quaternized rice husk is 0.775 mg As(III)/g, which is 4.3x higher than that (0.180 mg As(III)/g) of activated alumina. Quaternized rice husk is a potentially useful adsorbent for removing arsenic from groundwater.

Keywords: arsenic(III); activated alumina; adsorption; immobilization; quaternized rice husk

1. INTRODUCTION

A number of large aquifers in various parts of the world have been identified with arsenic occurring at high concentrations. The most noteworthy occurrences are in parts of West Bengal (India) and Bangladesh, Taiwan, northern China, Hungary, Mexico, Chile, Argentina and many parts of the USA [1]. Arsenic contamination of groundwater in Vietnam and Cambodia [2], Nepal [3] and Pakistan [4] has also been reported. Long-term exposure to arsenic in drinking

water causes cancer of the skin, lung, urinary bladder and kidney, as well as skin pigmentation and hyperkeratosis [5].

Arsenic occurs in groundwater in two valence states, as trivalent arsenite [As(III)] and as pentavalent arsenate [As(V)] [6]. As(III) is more toxic and more difficult to remove from water. Adsorption by activated alumina is most commonly used for arsenic removal in small municipal drinking water system and point-of-use treatment. Arsenic adsorption capacity of activated alumina is 11-24 mg As(V)/g [7] and 0.180 mg As(III)/g [8]. Lee et al. [9] examined quaternized rice husk with high abundance of the quaternary ammonium cation for arsenic adsorption and its arsenic adsorption capacity was found to be 19 mg As(V)/g. In the present study, immobilization (adsorption) of As(III) by quaternized rice husk was examined.

2. MATERIALS AND METHODS

2.1 Quaternized Rice Husk

Quaternized rice husk was prepared according to the method reported by Lee et al. [9] and Lazlo [10]. Rice husk was ground to a size of 212-500 μ m and treated with 1% sodium carbonate solution for 45 min to remove color, followed by washing with distilled water and drying at 60-70°C. One hundred grams of the rice husk was treated with 125 mL of 5M sodium hydroxide solution for 30 min. Thereafter, 100 mL of 4M N-(3-chloro-2-hydroxypropyl)-trimethylammonium chloride solution was added to the mixture, thoroughly mixed and kept in an oven at 60-70°C for 4 h with intermittent mixing. The mixture was then rinsed with distilled water and dried at 60-70°C.

2.2 Adsorption Test

Batch adsorption test was carried out by shaking 100 mL of sodium arsenite (NaAsO₂) solution with 0.75 g of quaternized rice husk in a stoppered glass bottle placed on an orbital shaker at 150 rpm and room temperature (22°C). After a predetermined contact time, the bottle was removed from the shaker and the supernatant was filtered through 0.45 μ m membrane filter and analyzed for arsenic concentration by Method 3111 B of Standard Methods [11]. The effect of pH (5-8), contact time (0-4 h), As(III) concentration (0.25-1.0 mg As(III)/ L), and quaternized rice husk dose (2.5-12.5 g/L) on adsorption were evaluated. Adsorption isotherm was determined by batch equilibrium test at the optimum pH and contact time for adsorption with 100 mL of 0.1-1.0 mg As(III) /L arsenic solution and 0.1 g quaternized rice husk.

3. **RESULTS AND DISCUSSION**

3.1 Effect of pH on Adsorption

Effect of pH on As(III) adsorption from a 0.25 mg As(III)/L arsenic solution in 24 h is shown in Fig. 1. pH higher than 8 was not considered because it is outside the range of groundwater pH.

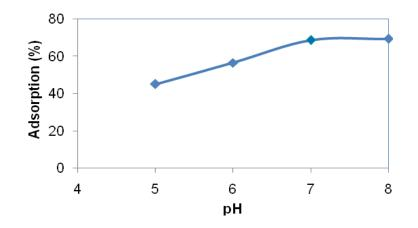


Figure 1: Effect of pH on adsorption.

It is observed that adsorption increased with pH up to pH 7 and maximum adsorption (69%) occurred at pH 7-8, similar to that reported by Singh and Pant [8], Lin and Wu [12] and Xu et al. [13] for adsorption of As(III) by activated alumina and by Deliyanni et al. [14] for adsorption of As(III) by cationic surfactant modified akaganetite. The trend of As(III) adsorption may be explained by considering the fact that even though below pH 8 the predominant As(III) species is non-ionic H_3AsO_3 , concentration of the anionic $H_2AsO_3^-$ species increases with pH from pH 6 [13]. All subsequent adsorption tests were conducted at pH 7.

3.2 Effect of Contact Time and As(III) Concentration on Adsorption

Effect of contact time and As(III) concentration on adsorption are shown in Fig. 2. Extent of adsorption increased with increase in contact time and decrease in As(III) concentration and equilibrium adsorption was attained in 2 h. A contact time of 2 h was used in all subsequent adsorption tests.

3.3 Effect of Quaternized Rice Husk Dose on Adsorption

Effect of quarternized rice husk dose on As(III) adsorption from a 0.25 mg As(III)/L arsenic solution is shown in Fig. 3. Adsorption increased with dose and attained maximum adsorption (73%) at 10 g/l quarternized rice husk dose.

3.4 Adsorption Isotherm

In adsorption in a solid-liquid system, the distribution ratio of the solute between the liquid and the solid phase is a measure of the position of equilibrium. The preferred form of depicting this distribution is to express the quantity q_e as a function of C_e at a fixed temperature, the quantity q_e

being the amount of solute adsorbed per unit weight of the solid adsorbent, and C_e the concentration of solute remaining in the solution at equilibrium. An expression of this type is termed an *adsorption isotherm* [15].

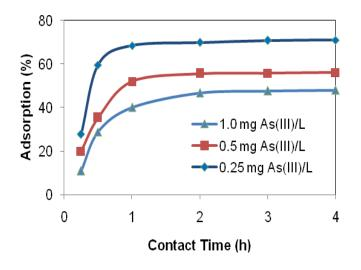


Figure 2: Effect of contact time and As(III) rice husk concentration on adsorption

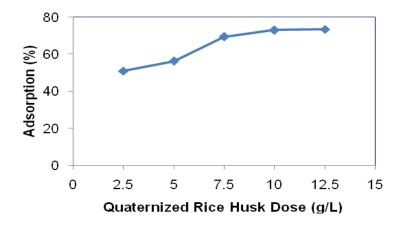


Figure 3: Effect of quarternized dose on adsorption.

The Langmuir adsorption isotherm is

$$q_e = \frac{Q^o b C_e}{1 + b C_e} \tag{1}$$

where, Q° is the number of moles of solute adsorbed per unit weight of adsorbent in forming a monolayer on the surface (monolayer limiting adsorption capacity) and b is a constant related to the energy of adsorption.

The Freundlich adsorption isotherm is

$$q_e = K_f C_e^{1/n} \tag{2}$$

where, K_f is the Freundlich constant (adsorption capacity) and l/n represents the adsorption intensity.

Isotherm for As(III) adsorption was determined by batch equilibrium test using optimum contact time and pH (2 h and pH 7) for adsorption. The isotherm was fitted to the linear form of the Langmuir equation $[1/q_e = 1/Q^o + (1/bQ^o)(1/C_e)]$ (Fig. 4) and Freundlich equation $[\log q_e = \log K_f + (1/n)\log C_e]$ (Fig. 5). The values of Langmuir constants Q^o and b, and Freundlich constants K_f and 1/n are shown in Table 1. Adsorption capacity of quaternized rice husk (0.775 mg As(III)/g) is 4.3x higher than that (0.180 mg As(III)/g) [8] of activated alumina.

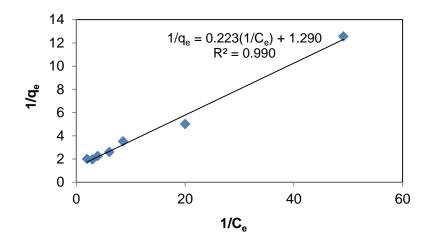


Figure 4: Langmuir adsorption isotherm.

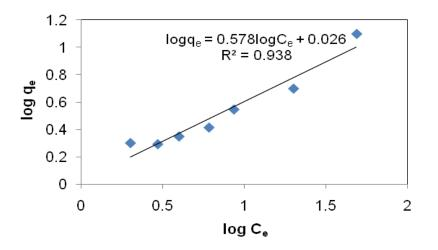


Figure 5: Freundlich adsorption isotherm.

Table 1	l: 1	Langmuir	and	Freund	llich	constants.
---------	------	----------	-----	--------	-------	------------

Langmuir	constant	Freundlich constant		
Q^o	b	K_{f}	1/n	
0.775	5.785	1.062	0.578	

Arsenic adsorption capacity of quaternized rice husk is 0.775 mg As(III)/g and 19 mg As(V)/g [9] compared to 0.180 mg As(III)/g [8] and 11-24 mg As(V)/g [7] of activated alumina. Thus, quaternized rice husk is a potentially useful adsorbent for removing arsenic (As(III) and As(V)) from groundwater.

4. CONCLUSIONS

Maximum As(III) adsorption by quaternized rice husk occurred at pH 7-8 and equilibrium adsorption was attained in 2 h. The quaternized rice husk showed higher As(III) adsorption capacity compared with activated alumina. The quaternized rice husk is a potentially useful adsorbent for removing arsenic from groundwater.

Acknowledgment

The authors are thankful to the management and authorities of the Universiti Teknologi PETRONAS (UTP) and the Civil Engineering Department, UTP for providing facilities for this research. Research support through grant FRGS/2/2010/TK/UTP/01/6 is gratefully acknowledged.

REFERENCES

- [1] Kinniburgh, D. G.; and Smedley, P.L. (Eds.). (2001). Arsenic Contamination of Groundwater in Bangladesh. British Geological Survey Technical Report WC/00/19. British Geological Survey, Keyworth, United Kingdom.
- [2] <u>Berg, M.; Stengel, C.; Pham, T. K.; Pham, H. V.; Sampson, M. L.; Leng, M.; Samreth, S.; and Fredericks, D</u>. (2007). Magnitude of Arsenic Pollution in the Mekong and Red River Deltas Cambodia and Vietnam. *Science of the Total Environment* 372(2-3): 413–425.
- [3] Tendulkar, N.; Bhattacharya, P.; Neku, A.; and Mukherjee, A. B. (2006). Extent and Severity of Arsenic Poisoning in Nepal. In *Managing Arsenic in the Environment: From Soil to Human Health.* Naidu, R.; Smith, E.; Owens, G.; Nadebaum, P.; and Bhattacharya, P. (eds.). Melbourne: CSIRO Publishing.
- [4] Nickson, R.; McArthur, J.M.; Shrestha, B.; Kyaw-Myint, T.O.; and Lowry, D. (2005). Arsenic and other Drinking Water Quality Issues, Muzzafargarh District, Pakistan. *Applied Geochemistry* 20(1): 55–68.
- [5] WHO. (2001). Arsenic and Arsenic Compounds. Environmental Health Criteria 224. Geneva: World Health Organization.

- [6] Cullen, W. R.; and Reimer, K. J. (1989). Arsenic Speciation in the Environment. *Chemical Reviews* 89(4): 713–764.
- [7] Ghosh, M. M.; and Yuan, J. R. (1987). Adsorption of Inorganic Arsenic and Organoarsenicals on Hydrous Oxides. *Environmental Progress* 6(3): 150–156.
- [8] Singh, T. S.; and Pant, K. K. (2004). Equilibrium, Kinetics and Thermodynamic Studies for Adsorption of As(III) on Activated Alumina. *Separation and Purification Technology* 36(2): 139–147.
- [9] Lee, C. K.; Low, K. S.; Liew, S. C.; and Choo, C. S. (1999). Removal of Arsenic(V) from Aqueous Solution by Quaternized Rice Husk. *Environmental Technology* 20(9): 971–978.
- [10] Lazlo, J. A. (1996). Preparing an Ion Exchange Resin from Sugarcane Bagasse to Remove Reactive Dye from Wastewater. *Textile Chemists and Colorist* 28(5): 13–17.
- [11] Standard Methods for the Examination of Water and Wastewater, 21st ed. (2005). Washington DC: American Public Health Association.
- [12] Lin, T-S.; and Wu, J-K. (2001). Adsorption of Arsenite and Arsenate within Activated Alumina Grains: Equilibrium and Kinetics. *Water Research* 35(8): 2049–2057.
- [13] Xu, H.; Allard, B.; and Grimvall, A. (1991). Effects of Acidification and Natural Organic Materials on the Mobility of Arsenic in the Environment. *Water Air Soil Pollution* 57-58(1): 269–278.
- [14] Deliyanni, E. A.; Oeleka, E. N.; and Matis, K. A. (2007). Effect of Cationic Surfactant on the Adsorption of Arsenites onto Akaganeite Nanocrystals. *Separation Science and Technology* 42(5): 993-1012.
- [15] Weber W.J., Jr. (1972). Adsorption (Chapter 5). In *Physicochemical Processes for Water Quality Control*. Weber, W. J. Jr. (ed.). New York: Wiley–Interscience.